

BEEP at Putterham

School Staff Spring 2019



Report created by Panorama Education



Summary

Topic Description	Results	Comparison	
District Climate	66% • 2 since last survey	50%	Brookline Public Schools
Educating All Students	67% ▼21 since last survey	73%	Brookline Public Schools
Feedback	83% • 28 since last survey	30%	Brookline Public Schools
Professional Learning	55% •3 since last survey	38%	Brookline Public Schools
School Climate	86% ▼3 since last survey	67 %	Brookline Public Schools
School Leadership	69% 0 since last survey	54%	Brookline Public Schools
Staff-Family Relationships	87% ▼4 since last survey	72 %	Brookline Public Schools



Staff-Leadership Relationships	86% • 6 since last survey	68%	Brookline Public Schools
Teaching Efficacy	80% ▼2 since last survey	63%	Brookline Public Schools

29 responses



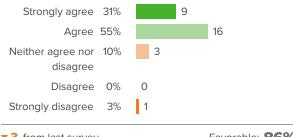
District Climate



50% District average: Brookline Public Schools

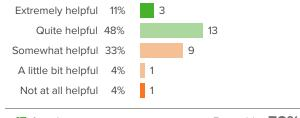
How did people respond?

Q.1: At work I have the opportunity to do what I do best every day.



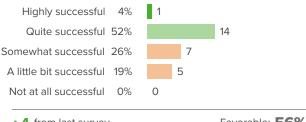
3 from last survey Favorable: 86%

Q.2: How helpful are district leaders in providing the support you need to do your job well?



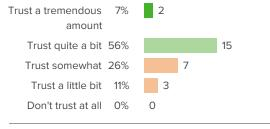
▲ 15 from last survey Favorable: 59%

Q.3: How successful are district leaders in communicating important information to staff?



▲ 4 from last survey Favorable: 56%

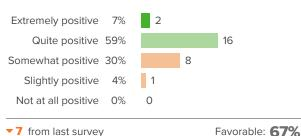
Q.4: To what extent do you trust the district leaders to do what they say they will do?



▲ 0 from last survey

Favorable: 63%

Q.5: Overall, how positive is the working environment in the district as a whole?





Educating All Students

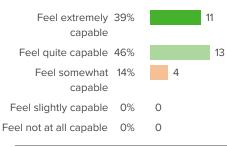
Your average Change

67%

29 responses since last survey

How did people respond?

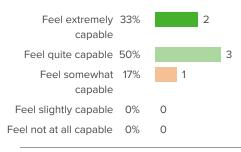
Q.1: To what extent do you feel capable of interacting with students at this school who are from a different racial and/or cultural background from your own?



▼ 10 from last survey

Favorable: 86%

Q.2: When an issue of diversity arises in your class, to what extent do you feel capable of addressing the situation?



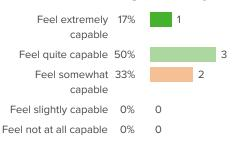
District average:

▼ 17 from last survey

Favorable: 83%

Brookline Public Schools

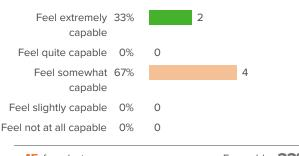
Q.3: To what extent do you feel capable of incorporating material about people from different racial or cultural backgrounds into your curriculum?



▼ 11 from last survey

Favorable: **67%**

Q.4: To what extent do you feel capable of having conversations about race with your students?



45 from last survey

Favorable: 33%



Feedback

Your average

83%

29 responses

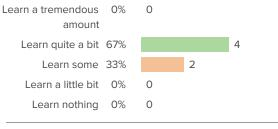
Change

28

since last survey

How did people respond? ___

Q.1: How much do you learn from the teacher evaluation processes at your school?

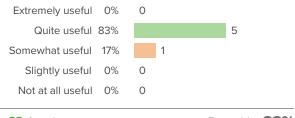


▲ 23 from last survey Favorable: 67%

Q.2: How useful do you find the feedback you receive on your teaching?

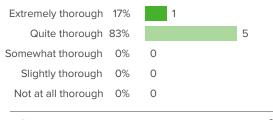
30% Brookline Public Schools

District average:



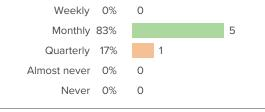
▲ 33 from last survey Favorable: 83%

Q.3: At your school, how thorough is the feedback you receive in covering all aspects of your role as a teacher?



▲ 37 from last survey Favorable: 100%

Q.4: How often do you receive (formal or informal) feedback on your teaching?



▲ 20 from last survey Favorable: 83%



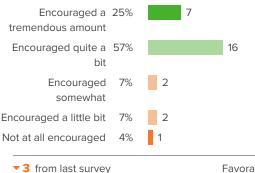
Professional Learning



District average: 38% Brookline Public Schools

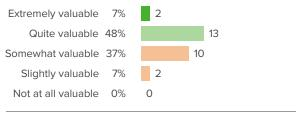
How did people respond?

Q.1: At this school, to what extent are your ideas and suggestions for improvement encouraged?



Favorable: 82%

Q.2: How valuable are the professional development opportunities that are organized by this school (or, for BHS teachers, department)?



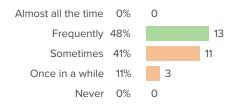
▲ 4 from last survey Favorable: 56%

Q.3: How valuable are the professional development opportunities that are organized by district staff?



▲ 19 from last survey Favorable: 56%

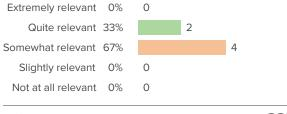
Q.4: How often do your professional development opportunities help you explore new ideas?



Favorable: 48% ▲ 7 from last survey



Q.5: How relevant have your professional development opportunities been to the content that you teach?



▼ 11 from last survey

Favorable: 33%



School Climate

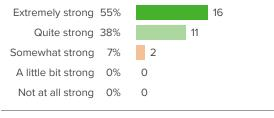


District average:

Brookline Public Schools

How did people respond?

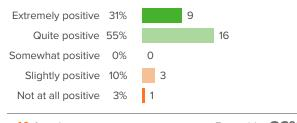
Q.1: To what extent does this school have a strong sense of community?



▲ 0 from last survey

Favorable: 93%

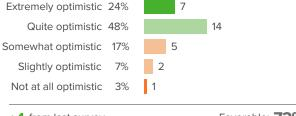
Q.2: Overall, how positive is the working environment at this school?



▼ 14 from last survey

Favorable: 86%

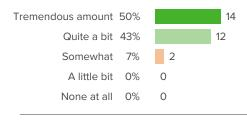
Q.3: How optimistic are you that this school will continue to improve?



▲ 1 from last survey

Favorable: 72%

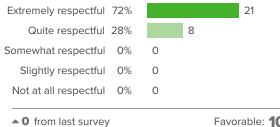
Q.4: To what extent is there a culture of collaboration among educators in their school?



▲ 1 from last survey

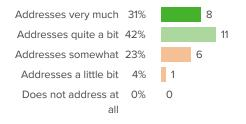
Favorable: 93%

Q.5: How respectful are the relationships between staff and students at this school?



Favorable: 100%

Q.6: How well does this school address matters related to students' socioeconomic status?

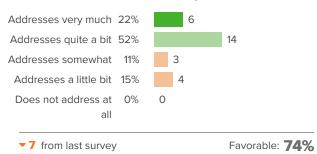


▼ 9 from last survey

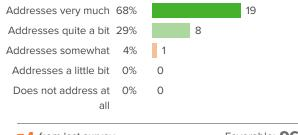
Favorable: 73%



Q.7: How well does this school address matters related to students' race/ethnicity?



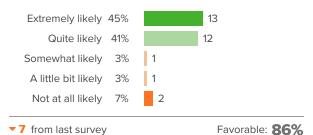




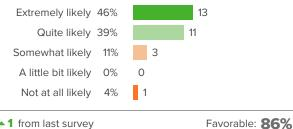
4 from last survey

Favorable: 96%

Q.9: If a friend or colleague were looking for a school to send their children, how likely would you be to recommend this school to them?

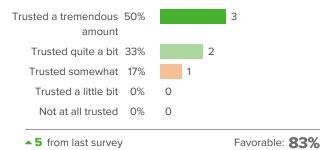


Q.10: If a friend or colleague were looking for a teaching job, how likely would you be to recommend this school to them?



▲ 1 from last survey

Q.11: To what extent are teachers at this school trusted to teach in the way they think is best?





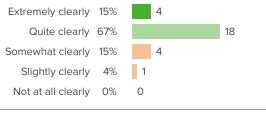
School Leadership

Your average	Change
69%	0
29 responses	since last survey

District average: **54%** Brookline Public Schools

How did people respond?

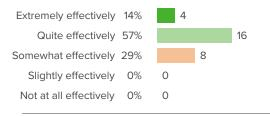
Q.1: How clearly do school leaders communicate and reinforce their goals for this school?



▼8 from last survey

Favorable: 81%

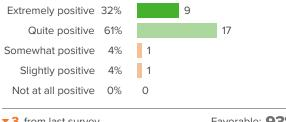
Q.2: How effectively do school leaders communicate important information to staff?



▲ 7 from last survey

Favorable: 71%

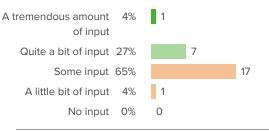
Q.3: How positive is the culture of this school?



▼3 from last survey

Favorable: 93%

Q.4: When the school (or, for BHS teachers, department) makes important decisions, how much input do staff members have?



▲ 3 from last survey

Favorable: 31%



Staff-Family Relationships

Your average
Change

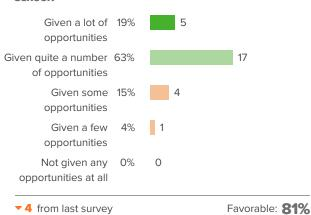
4

29 responses
change
since last survey

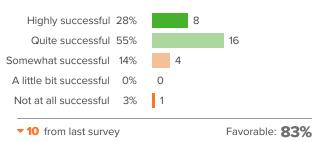
District average: **72%** Brookline Public Schools

How did people respond?

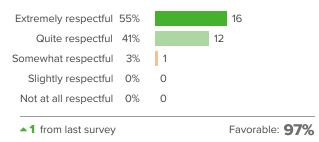
Q.1: To what extent are parents/guardians given opportunities to be meaningfully involved at this school?



Q.2: How successful is this school in communicating with students' families?



Q.3: At this school, how respectful are the parents towards you?



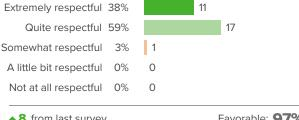


Staff-Leadership Relationships



How did people respond?

Q.1: How respectful are this school's leaders towards



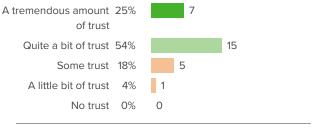
Favorable: 97% ▲ 8 from last survey

Q.2: How much trust exists between school leaders and staff?

68%

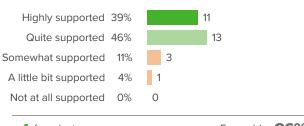
Brookline Public Schools

District average:



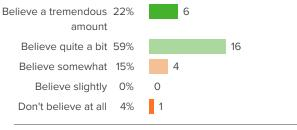
Favorable: 79% ▲ 1 from last survey

Q.3: To what extent do you feel supported by this school's leaders?



▲ 4 from last survey Favorable: 86%

Q.4: To what extent do you believe this school's leaders will do what they say they will do?



Favorable: 81% ▲ 11 from last survey



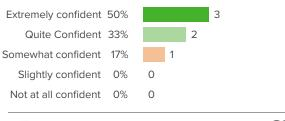
Teaching Efficacy

Change Your average since last survey 29 responses

District average: Brookline Public Schools

How did people respond?

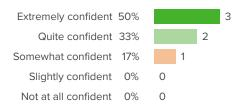
Q.1: How confident are you that you can meet the learning needs of students with disabilities?



▼ 17 from last survey

Favorable: 83%

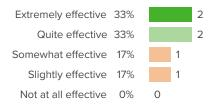
Q.2: How confident are you that you can move through material at a pace that works well for each of your students?



▲ 16 from last survey

Favorable: 83%

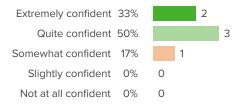
Q.3: How effective do you think you are at managing particularly disruptive classes?



▼ 11 from last survey

Favorable: 67%

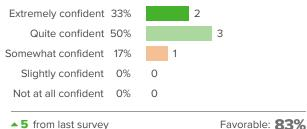
Q.4: How confident are you that you can engage students who typically are not motivated?



▲ 5 from last survey

Favorable: 83%

Q.5: How confident are you that you can meet the learning needs of students whose first language is not **English?**



▲ 5 from last survey

Extremely confident 33% Quite confident 50% Somewhat confident 17%

Q.6: How confident are you that you can meet the

learning needs of your most advanced students?

Slightly confident 0% Not at all confident 0%

▼ 6 from last survey

Favorable: 83%